

JOHN MENZIES PLC

RESULTS PRESENTATION

10 MARCH 2015

John Menzies plc – Final Results 10 March 2015

Agenda

- Headlines
- Financial & Business Overview
- Strategy & Operational Update
- Questions

Jeremy Stafford

Paula Bell

Jeremy Stafford



John Menzies plc 2014 Headlines

Group underlying operating profit down 9% in constant currency

- Distribution continues to be resilient and highly cash generative
- Aviation turnover growth of 9% at constant currency
 - profitability held back by start-up costs, operational and integration issues

Strong financial position

- Operating cash flow of £74.0m
- Net debt of £110.9m

Dividend rebased

Strategic refresh – more later

FINANCIAL & BUSINESS OVERVIEW

Paula Bell Chief Financial Officer

Financial Overview

£m	2014	2014	2013
	Reported	Constant currency	
Turnover	1,999.9	2,050.9	2,000.3
Underlying operating profit	51.0	54.5	60.1
Interest	<u>(6.4)</u>	<u>(6.4)</u>	<u>(7.0)</u>
Underlying profit before tax	44.6	48.1	53.1
Operating cash flow	74.0		68.3
Net debt	110.9		103.5
Underlying effective tax rate	32%		25%
Underlying EPS	49.2p	55.1p	65.6p
Dividend	16.2p		26.5p

Divisional Performance

		Turnover		Underlyi	ng operatir	ng profit
£m	2014	2014	2013	2014	2014	2013
	Reported	Constant currency		Reported	Constant currency	
Ground Handling	470.6	502.1	454.0	12.0	12.9	21.9
Cargo Handling	149.4	160.3	149.8	13.8	16.0	11.7
Cargo Forwarding	118.6	127.2	119.0	4.4	4.8	4.2
Aviation	738.6	789.6	722.8	30.2	33.7	37.8
Distribution	1,261.3	1,261.3	1,277.5	24.0	24.0	24.3
Corporate	-	-		(3.2)	(3.2)	(2.0)
Total	1,999.9	2,050.9	2,000.3	51.0	54.5	60.1

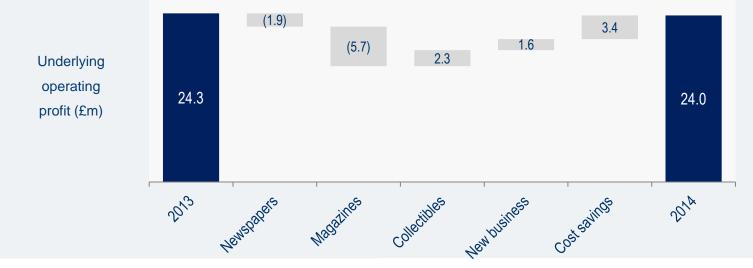
Menzies Distribution 2014 Overview

Summary

- New management team
- Resilient profit performance
- Strong FIFA World Cup collectibles sales and cost savings
- Strong performance from Orbital Marketing Services
- Reshaped with clear business streams

Network Rationalisation

- Reduced main hubs from 10 to 8
- Maidstone magazine super-hub created
- Anticipated cost efficiencies delivered
- Programme to continue into 2015



2014 Performance



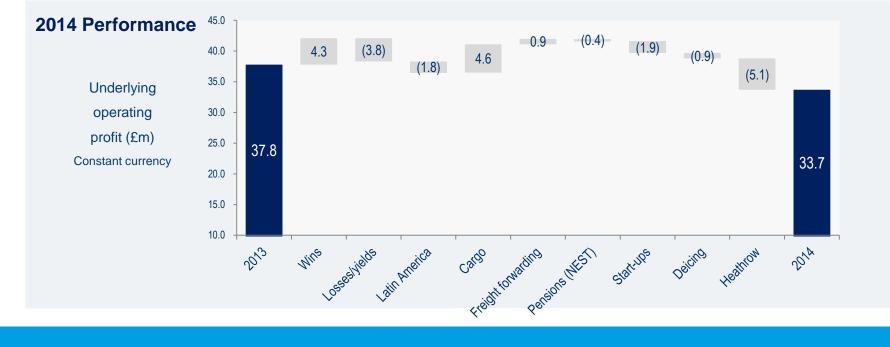
Menzies Aviation 2014 Overview

Summary

- · Challenging year for the business
- Turnover increased 9% in constant currency
- Profit impacted by foreign exchange, start-up costs to support new contracts and operational issues
- Net contract gain momentum continued

Volume

- Ground Handling absolute turns up 15%
 - Turns handled now exceed one million annually
- Cargo Handling absolute tonnes up 10%
 - Tonnage growth from existing and new operations






Menzies Aviation Operational issues & recovery

London Heathrow

- New management team in place performance levels restored
- Customer confidence restored
 - 50% of business already renewed until 2017
 - New contract wins: American Airlines, Royal Jordanian
- 2015 reshape planned margins restored for 2016

Colombia

- Difficult start with integration challenges
- Unforeseen customer losses



Menzies Aviation Contract status

Wins

- easyJet at London Gatwick renewed on a 5 year contract, c60,000 turns per annum
- Excellent progress in North America as the outsourcing trend accelerates
 - Delta Air Lines in Detroit, United Airlines in Denver and WestJet in Toronto, c200,000 total turns
- Significant hub operations won in Europe
 - Norwegian Airshuttle hub in Oslo and bases in Copenhagen & Gothenburg secured on a 7 year contract, c55,000 turns per annum

Volume

- British Airways material volume reduction at London Heathrow Terminal 1
- Martinair fleet reduction will impact Amsterdam cargo operations from H2 2015

Losses

- Contracts lost during the year will impact 2015
 - Significant contract lost SA Express at 10 locations across South Africa

Future Tenders

• Spanish ground handling tender process delayed - anticipated benefit will now be realised in 2016

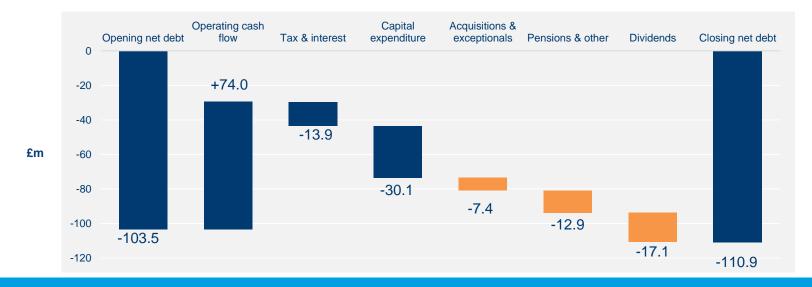
Non-recurring Items - 2014

E			-	=
F	E		7	=
U	11	٣	4	Ξ
Į.	A	٠,	=	Ξ
L		ú	=	-

	£m
Planned Distribution rationalisation	3.7
Increased Orbital deferred consideration	2.3
Colombia impairment review (non-cash)	3.2
	9.2

Cash Flow


£m	2014	2013
Underlying EBITDA	74.9	82.5
Working capital decrease/(increase)	2.0	(13.0)
Other movements	(2.9)	(1.2)
Operating cash flow	74.0	68.3
Tax and net interest paid	(13.9)	(14.8)
Net capital expenditure	(30.1)	(20.9)
Free cash flow	30.0	32.6



Headroom and Ratios

At 31 December 2014

- Undrawn bank facilities of £106m
- Total debt to EBITDA 1.96 times
 Looking forward range 2.0 to 2.5x
- Interest cover ratio (EBITA to external interest charge) – 10.5 times





STRATEGIC REFRESH

A4(

Jeremy Stafford Chief Executive Officer

Since October 2014 ...



MENZIES DISTRIBUTION

Business re-shape

BROAD RANGE OF STAKEHOLDER ENGAGEMENT

- Customers
- Employees
- Investors

MENZIES AVIATION

Review complete

MENZIES DISTRIBUTION

Menzies Distribution

Five main business areas



Menzies Distribution Key characteristics

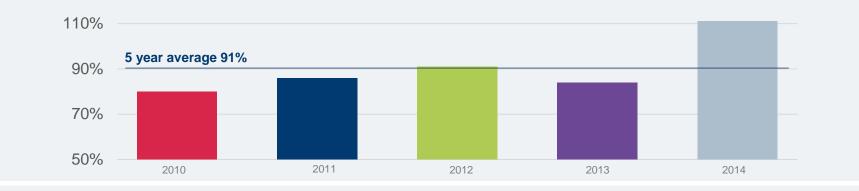
Significant player in the UK logistics market

- We handle an estimated 110m delivery units each year throughout the UK
- Expertise in:
 - Time-critical logistics management
 - Effective cost management in a declining market
- From new base of five main business areas, we will:
 - Leverage customer relationships
 - Achieve greater utilisation of our asset base
 - Exploit our geographical footprint
- Strong and sustained cash generation

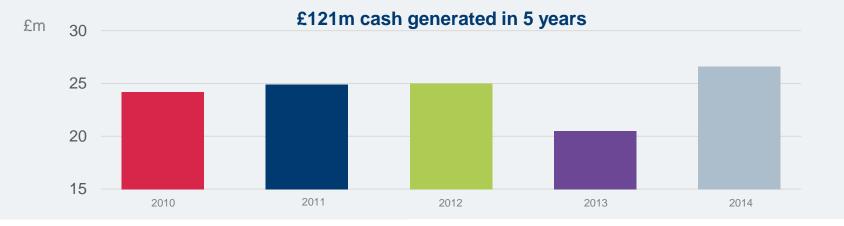


Menzies Distribution Cash generative

5 year cash conversion



5 year free cash flow





Menzies Distribution Orbital Marketing Services acquisition (Nov 2012)

Deal Rationale

Synergistic travel brochure distribution business with niche fulfilment business positioned for growth. Other small marketing businesses complemented Menzies existing offering

Original	Plan	Delivery	Outcome
ORBITAL RESPONSE	To grow e-fulfilment business winning new contracts and growing EBIT	\checkmark	MENZIESRESPONSE
RAVEL MARKETING SERVICES A division of Orbital Marketing Bervices Broup	Travel brochure distribution to be integrated into core news and magazine network achieving budgeted synergies	\checkmark	FINALMILE
TAKE ONE MEDIA An Orbital Marketing Services Broup Company	Tourism leaflet business to be integrated into existing similar marketing services business	\checkmark	HANDTOHAND
	Delivering to plan	l	

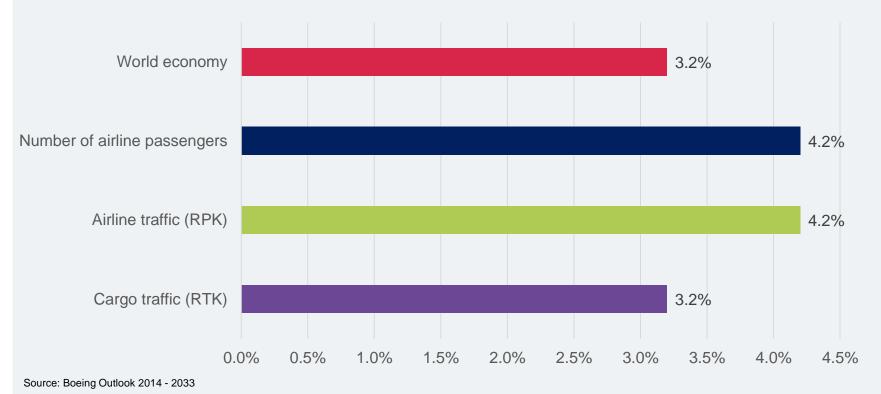




MENZIES AVIATION

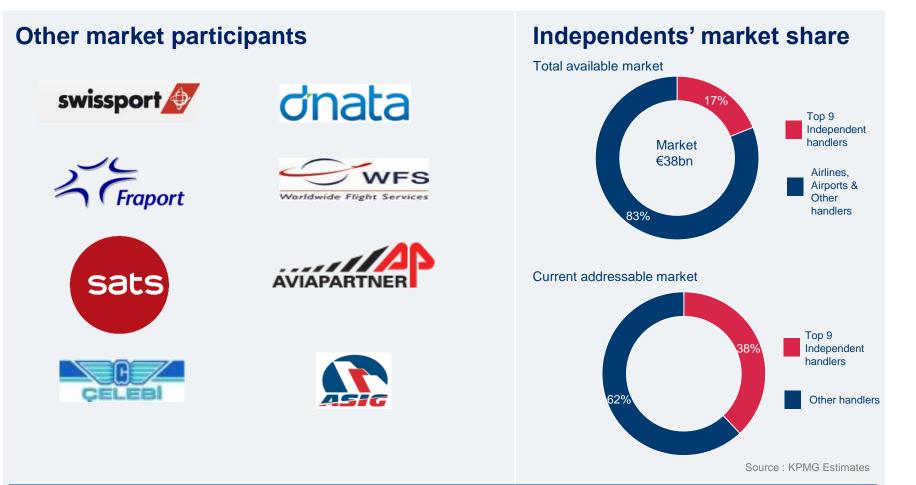
Aviation A growth industry

Market Growth Rates



Global Aviation market projected to grow faster than GDP

Aviation Services A fragmented market

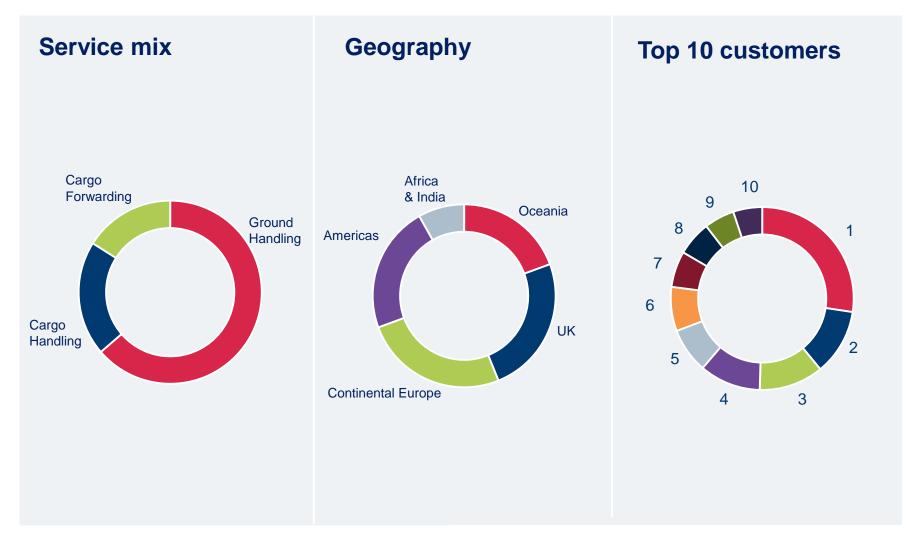


Top 9 independent handlers account for only 17% of the global market

Menzies Aviation Concentration in key markets



Menzies Aviation A balanced platform for growth



Menzies Aviation Five strategic priorities

Focus on key customers

Pursue hubs & bases

Accelerate complementary services offering

Re-focus geographical investment

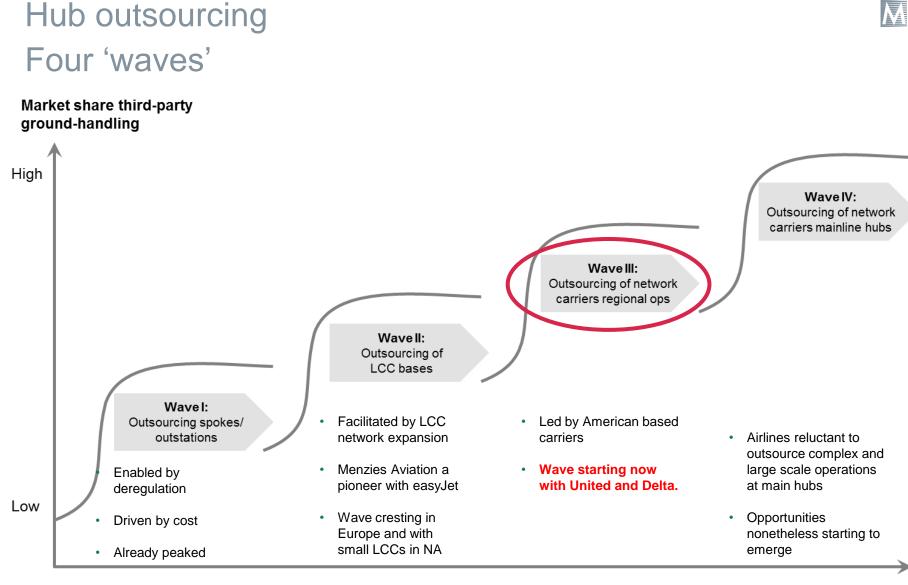
Expand in emerging markets

Driving better returns

N

Key customers – three main groupings Our approach

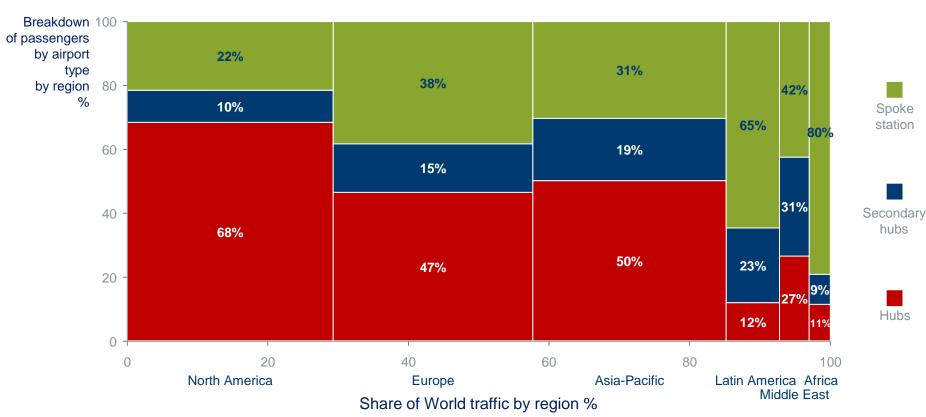




Source: Boston Consulting Group

Time

Hub outsourcing The importance of hubs in global aviation



Global distribution of air passenger traffic by region and by airport type

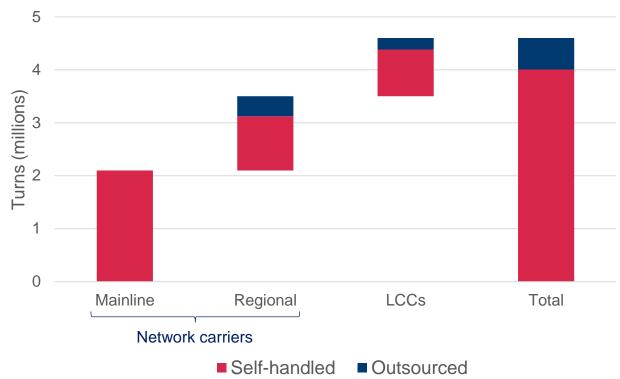
Source: Boston Consulting Group

Menzies are a global leader in hub outsourcing and #1 in North America

Hub outsourcing



Significant opportunity at North American regional hubs



Ground handling at North American hubs

Network carriers are American, United, Delta, and Air Canada. LCCs are Southwest, JetBlue, Alaskan, WestJet, Frontier, Spirit, Virgin America, Air Transat, etc Source: MA N.A., OAG, BCG analysis

Source: Boston Consulting Group

Hub outsourcing Delta Air Lines – Detroit, USA

Major contract win – April 2014

- Sub-brand targeted at US domestic market
- First generation out-sourcing
- 58,000 turns per annum
- Low capital investment airline owned equipment
- On time performance averaging 99.25%



Cross selling complementary services Chance to deepen our offering

Opportunity for margin growth

- Our historic approach has been opportunistic our coverage is thinly spread
- Attractive to extend our product offering at existing sites
 - Airlines prefer to contract with fewer suppliers
 - Typically higher margin activities
 - Promotes customer retention

Lounges	Fuelling	^{Line} MRO Security,	FBO	Airport	GH - PA	GH - Ramp	Cargo	Clos
				Amsterdam				
				Prague				
				Alicante				
				Stockholm				
				Malmo				
				Gothenburg				
				Barcelona				
				Oslo				
				Toulouse				
		_		Malaga				
				Budapest				
				Cluj				
				Bucharest				
				Palma				
				Rotterdam				
				lasi				

Line MRO ^Lounges Fuelling Cleaning De-icing Security F_{BO} Timisoara Ibiza Nice Tenerife subcontracted

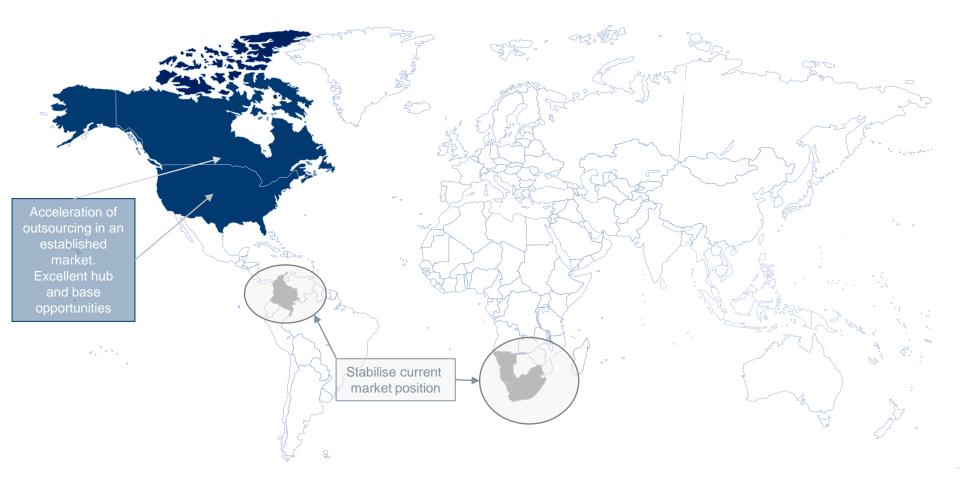
*	2	GH - Ramp		~				C	>	
	à,	Å Å	Q	nin	sino.	റ്റ്റ്റ്റ്റ്റ്റ്റ്റ്റ്റ്റ്റ്റ്റ്റ്റ്റ്	ling	, M	lritv.	`
Airport	GH	GH	Carg	C/ _{ea}	De-icina	ron	Fuel	Line	Secu	FBO
Toronto										
Vancouver										
Calgary										
Montreal										
Seattle										
Los Angeles										
San Francisco										
Detroit										
Dallas										
Portland										
San Jose										
Ft. Lauderdale										
Orlando										
Houston										
Minneapolis										
Chicago										
Austin										
Denver										
Atlanta										
Phoenix										
Milwaukee										
Indianapolis										



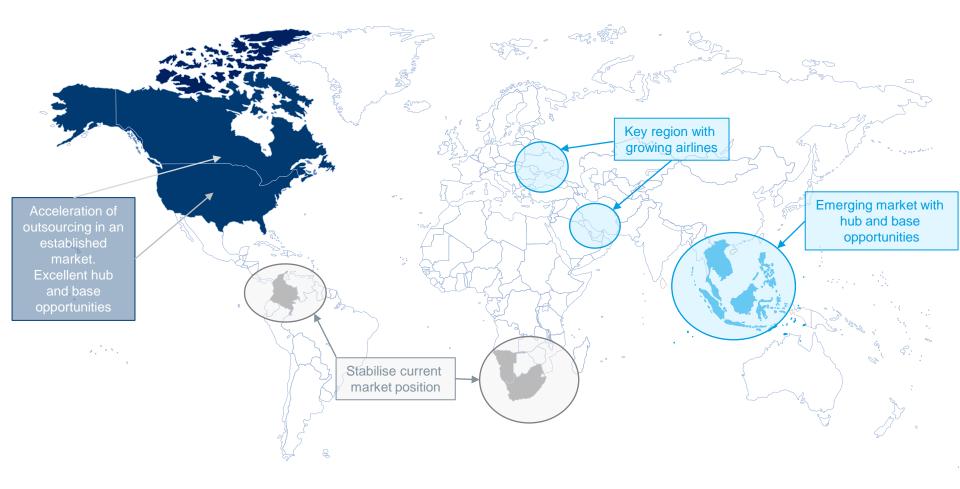
Focus our geographical investment and target Emerging Markets



Focus our geographical investment and target Emerging Markets



Focus our geographical investment and target Emerging Markets



Menzies Aviation Five strategic priorities

Focus on key customers

Pursue hubs & bases

Accelerate complementary services offering

Re-focus geographical investment

Expand in emerging markets

Driving better returns

N

Operational excellence



More scalable & more robust



John Menzies plc Improving revenue and returns

Revenue

- Increase presence at hubs/bases, particularly in the US
- Tap into additional revenue streams in complementary services
- Re-focus geographical investment
- Build presence in Middle East and Asia over time

Returns

- Realise scale benefits from increasing presence at hubs/bases
- Increase density of operations with broader service range
- Move to longer term contracts
- Standardise best practices
- Optimise assets

John Menzies plc Funding our growth

- Strong financial position essential for the business, its customers and its investors
- Targeted Total Debt/EBITDA range of 2.0-2.5x through the cycle
- Business is cash generative, but we will require upfront capex / opex, and might also involve bolt-on acquisitions
- Pragmatic approach to equipment funding
- Targeting returns on investment of at least 15%
- Aim to build headroom via EBITDA growth
- Dividend rebased to contribute investment into new opportunities



John Menzies plc Concluding observations

2015

- Our focus on the Right Way, Every Day
- Distribution business continuing to perform to plan
- Exciting growth potential in Aviation with favourable market dynamics
- Drive targeted growth

APPENDIX 1

ADDITIONAL INFORMATION

19

M

£m	2014	2013
Underlying profit before tax	44.6	53.1
Non-recurring items in operating profit	(6.0)	(0.7)
Impairment charges	(3.2)	(1.4)
Non-recurring items in finance costs	(0.5)	(0.7)
Joint venture and associates tax	(2.0)	(1.6)
Contract amortisation	(7.2)	(6.6)
Profit before tax	25.7	42.1

	r e		-	-
			=	=
				-
	4	-	1.2	-
F.	- m	Ŧ	-	-

£m	2014	2013
Tangible fixed assets and investments	147.9	140.6
Goodwill, intangibles and other assets	116.1	126.8
Working capital and other	(36.2)	(31.0)
Net debt	(110.9)	(103.5)
Pension liability, net of deferred tax	(47.2)	(36.6)
Net assets	69.7	96.3

Cash Flow and Net Debt



£m	2014	2013
Underlying EBITDA	74.9	82.5
Working capital decrease/(increase)	2.0	(13.0)
Other movements	(2.9)	(1.2)
Operating cash flow	74.0	68.3
Tax and net interest paid	(13.9)	(14.8)
Net capital expenditure	(30.1)	(20.9)
Free cash flow	30.0	32.6
Dividends	(17.1)	(15.9)
Acquisitions and investments	(2.2)	(12.7)
Exceptional items	(5.2)	(4.0)
Additional pension payment	(11.4)	(10.4)
Net spend on shares	(0.9)	(1.8)
Net cash flow	(6.8)	(12.2)
Net debt at start of year	(103.5)	(93.0)
Currency translation	(0.6)	1.7
Net debt at end of year	(110.9)	(103.5)

	r e		-	-
			=	=
				-
	4	-	1.2	-
F.	- m	Ŧ	-	-

£m	2014	2013	2014	2013
	Aviation		Distribution	
Underlying EBITDA	46.8	52.7	30.6	31.1
Working capital decrease/(increase)	1.5	(6.2)	(2.5)	(6.9)
Other movements	(2.9)	-	2.8	0.5
Operating cash flow	45.4	46.5	30.9	24.7
Net capital expenditure	(25.8)	(18.0)	(4.3)	(4.2)
Free cash flow	19.6	28.5	26.6	20.5
Cash conversion %	112%	98%	111%	84%

Cash conversion is underlying operating cash flow before business development capital expenditure divided by underlying operating profit

2015 Dynamics



Cash

- Orbital deferred payment £10.4m
- Working capital increase to support Aviation growth
- Capital expenditure c.£25m
- Dividend rebased to 16.2p
- Total Debt to EBITDA 2.0 to 2.5 times

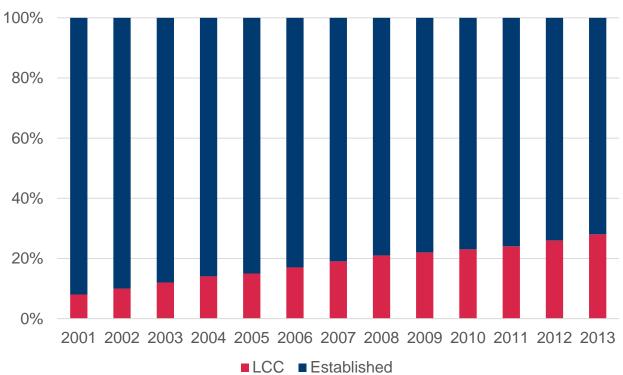
Profit

- Underlying tax rate 32% unchanged
- Ongoing volatile foreign exchange
- Spanish tender delay likely now to benefit 2016

Restructuring

Distribution rationalisation/Aviation reshape

Low Cost Carriers The growth opportunity



Share of capacity (%)

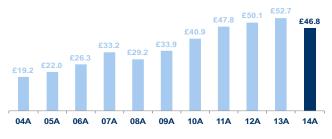
M

M

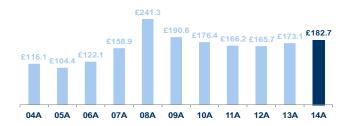
Our 10 year financial record



EBITDA (£m)



Capital Employed (£m)







EBITA margin (%)



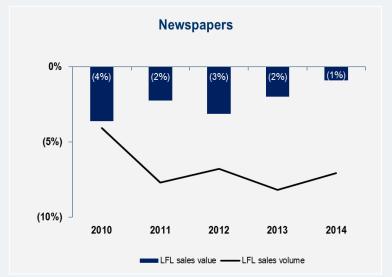
ROCE post-tax (%)

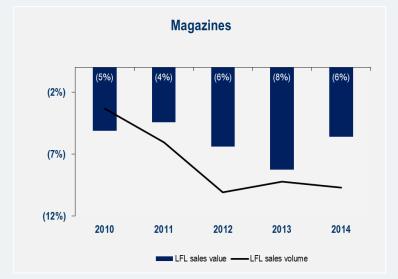


the impact of IAS 19

Menzies Distribution Volume

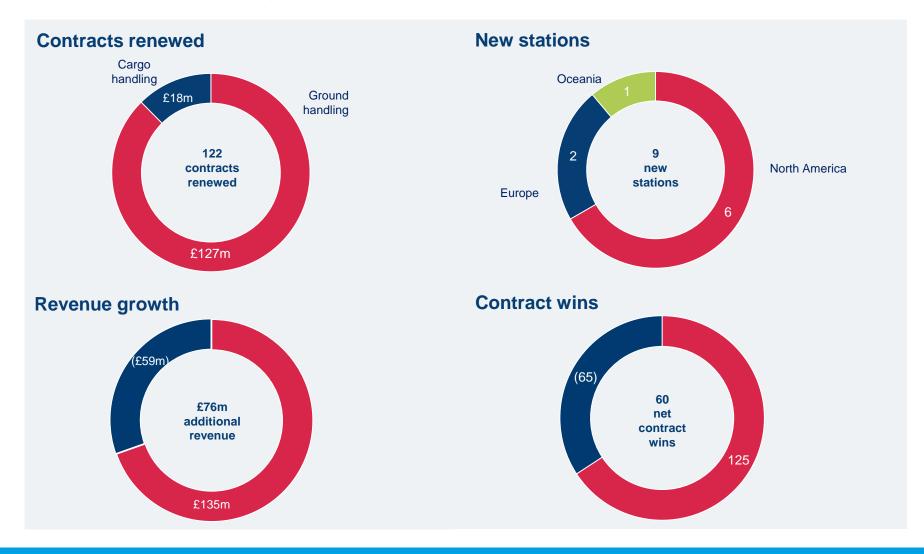
Core Volume







Menzies Aviation Business development



JOHN MENZIES PLC 51

M

Menzies Aviation A typical contract

Contract	Length	Mainly 3 years - Industry standard contracts widely used
	Revenue basis	Price per turn – paid per service / per turn
	Turns	Aircraft type specific
	Ancillary services	Typically separate contracts
Start-up costs	Duration	60 days – all start-up costs are expensed
	Costs	Travel / accommodation, team, training
Equipment	Requirements	Contract specific
	Jet type	Narrow bodied and regional jets = cheaper equipment than wide bodied
Financials	Equipment	Capex or lease – dependent on leasing price and availability
	Target returns	IRR 15%, Payback 3-4 years
Legals	Contracts	Standard industry terms - IATA's Standard Ground Handling Agreement
	Liability	Capped and consistent across countries